# Control4

## Alexa Entertainment Experience

Upgrade Guide






### Alexa Entertainment Experience Upgrade Guide

Alexa Entertainment Experience Upgrade Guide	3
Other new features in the Control4 Smart Home skill	7
More help with your Amazon Alexa integration	7

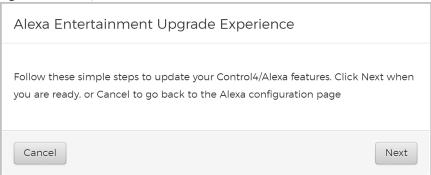
## Alexa Entertainment Experience Upgrade Guide

To upgrade your Alexa Control4 Smart Home skill to be able to use the entertainment controls—including selecting video devices, room commands like play, pause, and stop, and volume controls—follow these steps:

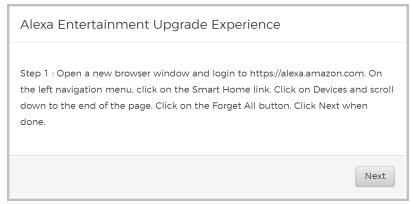
Log into your customer.control4.com account, and in the Automation > Amazon
 Alexa page, select the Upgrade button in the Room Audio section.



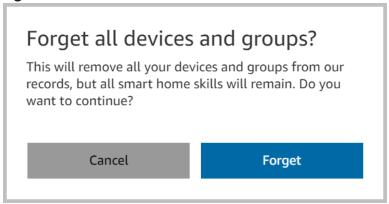
The Alexa Entertainment Upgrade Experience screen will appear and select Next
to continue with the upgrade (or select Cancel to upgrade another time or leave the
Alexa integration as it is).



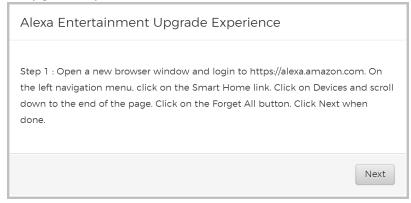
3. Following the instructions in Step 1 of the process, open a new browser window to https://alexa.amazon.com.



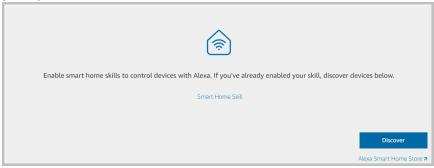
In the *Smart Home* section, select **Devices** and scroll to the bottom of the page. Select the **Forget All** button.



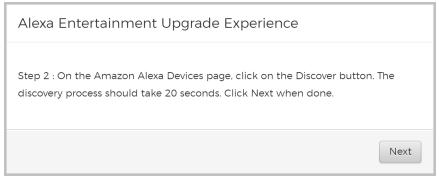
Return to the upgrade experience window, and click **Next** when done with Step 1.



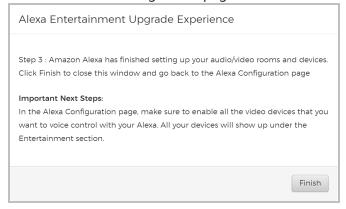
4. In Step 2 of the Upgrade Experience, in the **Amazon Alexa** > **Smart Home** > **Devices** window you opened earlier, select **Discover**.



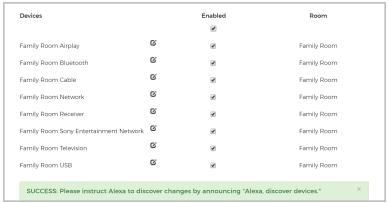
Select **Next** in the Upgrade Experience window.



5. In the Upgrade Experience window, click **Finish** in to close the Upgrade Experience and go back to the Amazon Alexa Configuration page.



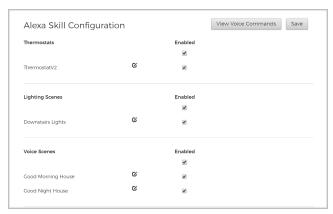
6. In your customer.control4.com account, new devices to control now show up. Under *Entertainment*, **Enable** the rooms and video devices you want to control with Alexa, select **Save**, and instruct Alexa to discover devices, "**Alexa, discover devices**."



7. To view a full list of available voice commands, including video device control, select **View Voice Commands**.

## Other new features in the Control4 Smart Home skill

In your list of devices, note that *Lighting Scenes* and *Voice Scenes* (if configured by your dealer) are separated into different categories.



The upgraded Control4 Smart Home skill for Amazon Alexa also controls your locks and fans.

#### Examples:

# More help with your Amazon Alexa integration

For more help with your Amazon Alexa integration, go to http://ctrl4.co/alexahelp.

<sup>&</sup>quot;Alexa, what is the status of the Front Door?"

<sup>&</sup>quot;Alexa, lock the Front Door."

<sup>&</sup>quot;Alexa, turn on the Living Room fan."